LTECH

EX45 Touch Panel (RGBW)



Manual

www.ltech-led.com

Product Features

- Adopt 2.4GHz RF wireless transmission technology, which is applicable for license and patent free worldwide.
- Advanced RF wireless synchronous control technology, be able to realize dimming, synchronous dynamic changing color effect between receivers.
- Support DMX512 signal output, can work as DMX master controller to control DMX fixture.
- Install touch panel at different areas, can control the same LED light, achieve multi-panel control, no quantity limited.
- Touch keys with chord and LED indicator.
- Saved the scene you like, touch 1 key to recall the scene, easy and convenient
- Adopts the capacitive touch control technology on the full color wheel, make the LED color selection more user-friendly.



LTECH




LTECH

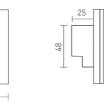
EX4S RGBW To	uch Panel		
Input Voltage: Output Signal: Working Temp.:	100-240Vac RF 2.4GHz, DMX512 -30°C-55°C	Dimensions: Package Size: Weight(G.W.):	L86×W86×H36(mm) L113×W112×H50(mm 225g
F4-3A CV Receiv	ver		
Input Voltage: Current Load: Max Output Power: Wireless Signal:	5-24Vdc 3A × 4CH Max. 12A [0-15W72W]×4CH Max. 288W 2.4GHz	Working Temp.: Dimensions: Package Size: Weight(G.W.):	-30°C-55°C L125×W33×H20(mm) L127×W35×H24(mm) 60g
F4-5A CV Receiv	ver		
Input Voltage: Current Load: Max Output Power: Wireless Signal:	5~24Vdc 5A × 4CH Max. 20A (0~25W120W)×4CH Max. 480W 2.4GHz	Working Temp.: Dimensions: Package Size: Weight[G.W.]:	-30°C-55°C L175×W44×H30(mm) L178×W48×H33(mm) 150g
F4-CC CC Receiv	ver		
Input Voltage: Output Voltage: Output Current: Output Power: Wireless Signal: Note: Receiver is s	(1.05W~48.3W)×4CH Max 193.2W 2.4GHz	Working Temp.: Dimensions: Package Size: Weight(G.W.):	-30°C~55°C L175×W44×H30(mm) L178×W48×H33(mm) 165g

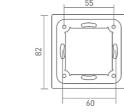
FC (E RoHS (warranty) O

Product Size

The unit: mm

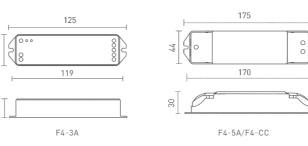






LTECH

EX3S




Key Functions




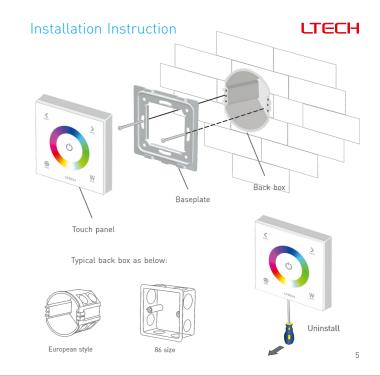
When the touch panel is off, long press () to turn on/off the buzzer When the touch panel is on, long press () to match code.

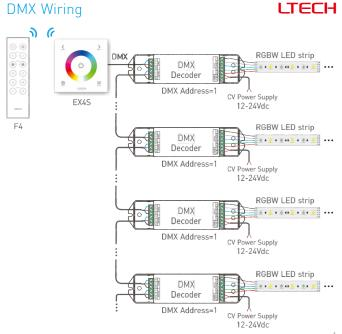
Terminals

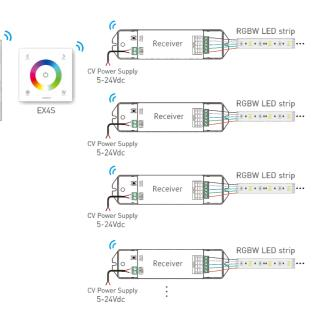


LTECH










RF Wireless Wiring



6

LTECH

Match code between Touch Panel & Receiver LTECH

Match code:


Method 1 : When the touch panel is on and the wiring between receiver and lamps are correct.



Method 2 : When the touch panel is on and the wiring between receiver and lamps are correct.



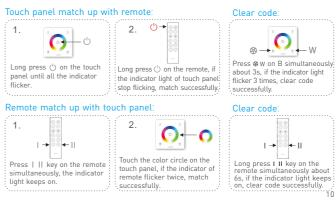
Clear code:







Match Code between Touch Panel & Remote



Warranty Agreement:

LTECH

1) We provide lifelong technical assistance with this product:

- A 5-year warranty is given from the date of purchase. The warranty is for free repair or replacement if cover manufacturing faults only.
- For faults beyond the 5-year warranty we reserve the right to charge for time and parts.

2) Warranty exclusions below:

- Any man-made damages caused from improper operation, or connecting to excess voltage and overloading.
- The product appears to have excessive physical damage.
- Damage due to natural disasters and force majeure.
- Warranty label, fragile label and unique barcode label have been damaged.
- The product has been replaced by a brand new product.
- 3) Repair or replacement as provided under this warranty is the exclusive remedy to the customer. LTECH shall not be liable for any incidental or consequential damages for breach of any stipulation in this warranty.

4) Any amendment or adjustment to this warranty must be approved in writing by LTECH only.

★This manual only applies to this model. LTECH reserves the right to make changes without prior notice.